

Retirement Ready

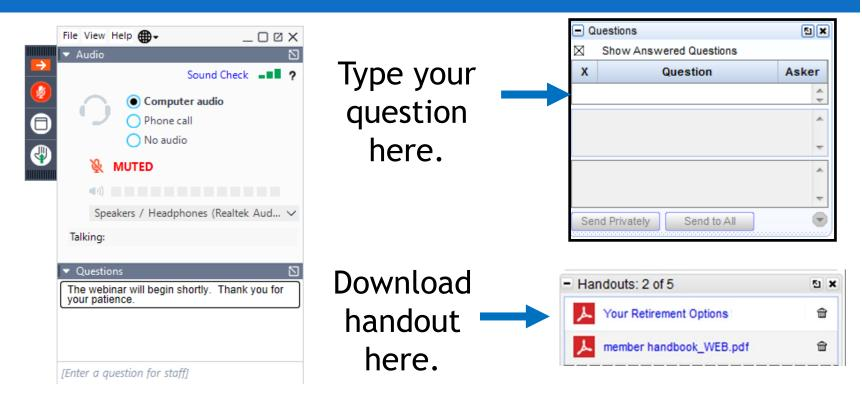


January 27, 2022

Friendly reminders


- This presentation contains general information.
- It is meant to be used as a guide during the webinar.
- All participants are muted during the webinar.
- Have a question?
 - » Type your question in the Questions area. The moderator will see it and respond.
 - » There will be a question-and-answer period at the end of the webinar.
- Please maximize your screen size to have full use of the webinar's features.

Go To Webinar features



If you have any specific questions about your retirement (such as DROP window, retirement eligibility, FAC questions, etc.) please email us at <u>web.master@trsl.org</u> so we can look up your account and assist you directly.

What do you want to learn today?



Today's agenda

- Types of TRSL retirement plans
- How your retirement is funded & calculated
- Retirement eligibility & options
- Purchases & transfers of service credit
- Leave credit
- Types of retirement offered
- The retirement application process
- Tax liabilities
- Community property
- TRSL & Social Security

TRSL retirement plans

Regular Plan

Plan B

Most TRSL members, including teachers, administrators, support staff, and university personnel, etc.

School food service employees in 20 parishes

How your retirement is funded

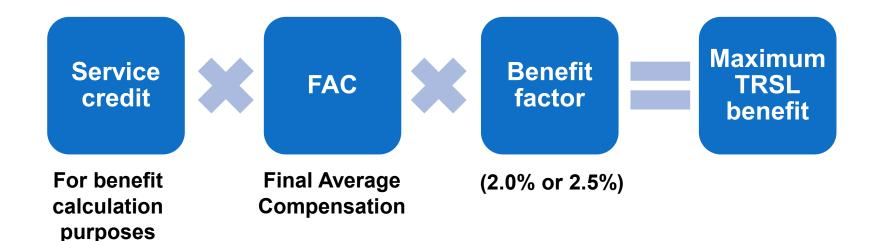
• Members pay a percentage of salary toward retirement:

Regular Plan	8.0%
Plan B (also contributes to SSA)	5.0%

- Employers also pay contributions toward your retirement; the amount is based upon plan type.
- TRSL pools and invests employee and employer contributions.
- Investment earnings fund your lifetime retirement benefits.

How your benefit is calculated

State law defines the benefit formula used to calculate the maximum TRSL benefit for which you are eligible:



How you earn service credit

- Service credit is based on the amount of time you work and contribute to TRSL.
- You cannot earn more than 1.00 year of service credit in a 12-month period (July 1-June 30).
- It is rounded to the closest one-tenth of a year (not to exceed 100% of a year) only at the time of retirement or entering DROP.

Final Average Compensation (FAC)

Membership in state retirement system <u>prior to</u> January 1, 2011	Membership in state retirement system <u>on or after</u> January 1, 2011
Based on <u>3 highest</u> consecutive years of salary	Based on <u>5 highest</u> consecutive years of salary
State law places a <u>10% cap</u> on salary increases in each of the <u>3</u> years used to determine the average compensation.	State law places a <u>15% cap</u> on salary increases in each of the <u>5</u> years used to determine the average compensation.

NOTE: Salary cap does not apply to increases given by legislative acts (state raises) or city/parish/college/university system-wide increases. There is also a 25% limit on salary increases for the 12 months during which a classroom teacher changes employment to that of a classroom teacher in another parish.

Benefit factors

The benefit factor used to calculate your retirement benefit is based on TRSL plan membership and date of enrollment.

TRSL Plan Type	Benefit Factor
Regular Plan (TRSL membership <u>prior to</u> 7/1/99)	2.0% or 2.5%
Regular Plan (TRSL membership <u>on or after</u> 7/1/99)	2.5%
Plan B	2.0%

When will I be eligible to retire?

The answer depends on which plan you belong to and, in some cases, when you joined one of the four state retirement systems.



Regular Plan: Retirement eligibility

Eligibility requirements	Benefit factor		
Regular Plan (prior to 7/1/99):			
 At least age 60 with at least 5 years of service credit, or Any age with at least 20 years of service credit 	2.0%		
 At least age 65 with at least 20 years of service credit, or At least age 55 with at least 25 years of service credit, or Any age with at least 30 years of service credit 	2.5%		

Regular Plan: Retirement eligibility

Eligibility requirements	Benefit factor					
Regular Plan (between 7/1/99 and 12/31/10):						
 At least age 60 with at least 5 years of service credit, or At least age 55 with at least 25 years of service credit, or Any age with at least 20 years of service credit (actuarially reduced), or Any age with at least 30 years of service credit 	2.5%					

Regular Plan: Retirement eligibility

Eligibility requirements	Benefit factor
Regular Plan (between 1/1/11 and 6/30/15):	
 At least age 60 with at least 5 years of service credit, or Any age with at least 20 years of service credit (actuarially reduced) 	2.5%
Regular Plan (on or after 7/1/15):	
 At least age 62 with at least 5 years of service credit, or Any age with at least 20 years of service credit (actuarially reduced) 	2.5%

When you retire, you will select one of eight different retirement options.

You will choose your option on an affidavit, which must be notarized.

The option you choose determines how much you and your beneficiary will receive in retirement benefits.

You cannot change your retirement option once you retire or enter DROP. You can only change your beneficiary under Option 1.

Retirement Option	Member Benefit	Beneficiary Benefit
Maximum Option	Member receives largest monthly benefit possible (maximum benefit)	None

<u>Maximum Option conditions</u>: All benefits cease at member's death. Only the amount of member contributions that have not been paid out in monthly benefits or in DROP deposits and interest is due to the member's estate.

Option 1	Member receives a monthly	More than one
	benefit slightly less than	beneficiary can be
	Maximum Option. Age at	designated and can be
	retirement is one of the	changed at any time
	factors upon which the	by member/retiree
	reduction is based.	

<u>Option 1 conditions</u>: Beneficiary receives remaining balance of member's contributions (if any) in one lump-sum payment. Cannot be selected for ILSB.

The following options provide a lifetime benefit for the beneficiary upon the death of the member. Only one beneficiary can be named and that beneficiary can never be changed, even if the beneficiary dies before the member.

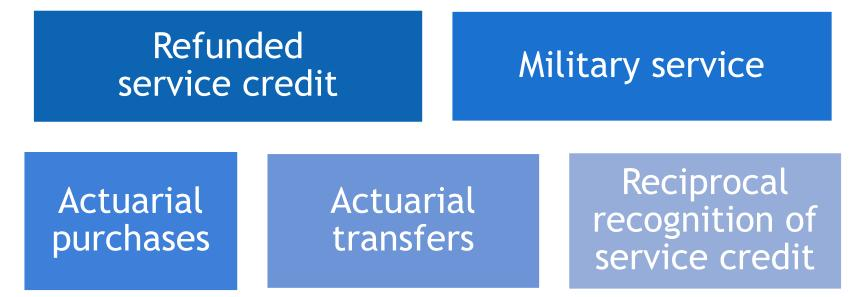
Retirement Option	Member Benefit	Beneficiary Benefit
Option 2	Member receives an actuarially reduced monthly benefit	Beneficiary receives same lifetime benefit member received
Option 3	Member receives a monthly benefit greater than Option 2 or 2A benefit	Beneficiary receives lifetime benefit equal to ½ of benefit amount member received
Option 4	Member receives a reduced monthly benefit based upon amount member designates for beneficiary	Beneficiary receives lifetime benefit designated by member, not to exceed Option 2 benefit amount

Retirement Option	Member Benefit	Beneficiary Benefit
Option 2A (Pop Up)	Member receives a monthly benefit slightly less than Option 2	Beneficiary receives same lifetime benefit member received
Option 3A (Pop Up)	Member receives a monthly benefit greater than Option 2 or 2A benefit but less than Option 3 benefit	Beneficiary receives lifetime benefit equal to ½ of benefit amount member received
Option 4A (Pop Up)	Member receives a reduced monthly benefit based upon amount member designates for beneficiary	Beneficiary receives lifetime benefit designated by member, not to exceed Option 2 benefit amount

Pop Up Option conditions: If beneficiary dies before member, the member's benefit "pops up" to Maximum Option. However, a new beneficiary cannot be named.

Purchases & transfers of service credit

• Service credit can be purchased for eligible periods of service for which you do not already have TRSL service credit:



NOTE: Any purchases, transfers, or reciprocals must be completed before the effective date of your retirement or DROP participation.

Purchases & transfers of service credit

- For purchases, members will need to submit a nonrefundable calculation fee that should accompany the application.
 - » Calculation fee not required for purchases of refunded service credit and USERRA service credit.
- TRSL's actuary calculates the liability of TRSL having to pay out a benefit sooner than expected. In general, the closer you are to retirement eligibility, the cost to purchase will be greater.

Leave credit: Sick leave

- Unused sick leave cannot be used to attain eligibility for retirement.
- However, at the time of retirement, unused sick leave may be converted to service credit.
 - » This can increase your monthly retirement benefit.
 - » TRSL makes this conversion after you have retired.
- Employers pay up to 25 days of unused sick leave at the daily rate of pay, or the number of unused days at the discretion of the employer.



Leave credit: Annual leave

• Employees of Louisiana state agencies, colleges, universities, community colleges, and technical colleges may earn annual leave.

- Members who earn annual leave are usually paid up to 300 hours or 37.5 days of annual leave by their employers upon termination of employment.
- Please speak to your employer to discuss your options if you anticipate having more than 300 hours of annual leave upon retirement.

Types of retirement offered

- **SERVICE:** You stop working and begin receiving your lifetime monthly retirement benefit.
- **DROP:** You "freeze" your retirement benefit and continue to work for up to 36 months, building a retirement nest egg. You terminate employment (retire) some time after the completion of DROP participation. Upon termination of employment, you are eligible to withdraw from your DROP account plus receive your regular lifetime monthly retirement benefit.
- ILSB: You retire, receive a lump-sum payment of up to 36 times your monthly maximum benefit, and receive an actuarially reduced lifetime monthly retirement benefit.

Types of retirement offered


- **DEFERRED:** Members with at least five years of service credit may terminate their positions and leave their contributions with TRSL. Once eligible, inactive members can apply for a TRSL retirement benefit based on their years of service credit.
- **DISABILITY:** If you are no longer able to perform your current job due to a disabling condition, you can apply for a TRSL disability retirement. It must be approved by the State Medical Disability Board.

Deferred Retirement Option Plan (DROP)

- DROP is an optional program that allows you to freeze your retirement benefit. Your monthly benefit is deposited each month into a special account at TRSL while you continue to work and earn a paycheck.
- You can participate in DROP for up to a maximum of three years once your DROP "window" of eligibility opens.
- You can shorten, but not extend your DROP participation time. (Minimum participation time is 1 day.)
- The "frozen" benefit is calculated based upon years of service credit and average compensation upon entering DROP.
- Your decision to participate in DROP is irrevocable.

What is the DROP window?

The DROP window refers to the 3-year period (plus a 60day grace period) of time you can participate in DROP, starting from your first day of eligibility.



For more information about DROP, please review our DROP brochure and/or watch our "Understanding DROP" webinar on demand at www.TRSL.org.

DROP eligibility - Regular Plan



What is DROP?	3
	4
s DROP right for me? When can I participate in DROP?	5
Am I eligible for DROP?	7
	9
DROP and service credit	11
Applying for DROP	14
Your DROP account	16
Completing DROP participation Your TRSL benefit payments	18
	21
Other information Other TRSL publications	22

Membership prior to Jan. 1, 2011

Age 60 with 10 years*

Age 55 with 25 years

Any age with 30 years

*2.0% benefit factor

Membership *between* Jan 1, 2011 & June 30, 2015

Age 60 with 5 years

Membership on or after July 1, 2015

Age 62 with 5 years

Initial Lump-Sum Benefit (ILSB)

- You can retire and take a portion of your retirement benefit in a one-time, lump-sum payment.
- You will receive a reduced lifetime monthly benefit.



- » ILSB is an alternative to DROP.
- » The reduction is based on the lumpsum amount chosen and your age at time of retirement.
- » The reduction is permanent.

For more information about ILSB, please review our ILSB brochure and/or watch our "Understanding ILSB" member webinar on demand at www.TRSL.org.

Applying for retirement



- You can submit your retirement application <u>as early as six months</u> <u>before</u> your desired date of retirement or DROP beginning date.
- You will need to complete all purchases, transfers, and/or reciprocals of service credit before the effective date of retirement or entering DROP.
- TRSL recommends you coordinate your retirement or DROP beginning date with your employer. Your employer will verify your service credit and sick leave.

Applying for retirement

There are two ways you can apply for retirement:



Apply online through your MEMBER ACCESS account: www.TRSL.org/memberaccess



Submit Application for Service Retirement, ILSB, or DROP (Form 11) **AND** Direct Deposit of Benefits (Form 15D)

Members entering DROP: Submit Form 11 (only) to enter DROP.

Members retiring after DROP: Submit Form 11H & Form 15D to retire.

Apply through Member Access

• Select "Apply for Retirement" from the "My Retirement" drop-down menu.

-2-	TF	RSL	Teach I Sys	ners' Retiremer stem of Louisia	nt ana						
	Home	My Account		My Self Service	-	My Retirement		Help	Logout		
						Estimate Your Retir	ement	Benefit			
				Emplo	ym	Apply for Retireme	nt VIAI	y	•		

NOTE: Two weeks after submission of the Form 11 to TRSL, you will receive an acknowledgment letter in the mail.

Apply through *Member Access*

	Applicatio	n for Service Retirement	, ILSB, or DROP		
	tted within six months be	fore your effective retire	timated benefit payments and direct deposits. Your ment/DROP date. It is your responsibility to submit		
Your retirement informati	on (Must be completed)				
Select one:			Date of retirement/DROP begin date		
Service – 06-11A	◎ ILSB - 06-11A5	◎ DROP – 06-11F	(mm/dd/yyyy)		
Your member information Name: Last, first, MI, suffi	(All fields must be complet		funded Annual COLA Option (ACO). Your Social Security number		
Street address/P.O. Box		**	Your date of birth		
City	State ** LA-LOUISIANA	Zip	Name of Employer		
Home/cell telephone*	Work telephone*				
* include area code					
Months of contract			Job title		
$\bigcirc 9 \bigcirc 10 \bigcirc 11 \bigcirc 12$					

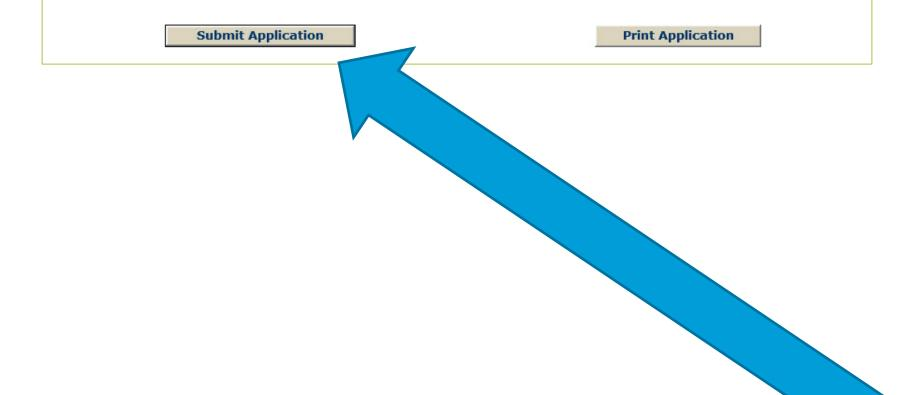
• Information for you and your spouse will automatically load from your account, but you will be able to make changes, if necessary.

Submit online application

Electronic Signature

I hereby make application for retirement in accordance with Louisiana laws. I understand that I should receive an acknowledgment letter by mail approximately two weeks after the date TRSL receives my application. If I do not receive an acknowledgment letter, I will contact TRSL.

 \Box I understand that by submitting my application online that I agree to conduct this transaction by electronic means and that I am signing my retirement application.



Affidavit for Estimated Retirement Benefits

- Closer to your retirement date, you will receive an Affidavit for Estimated Retirement Benefits in the mail to choose your retirement option, along with instructions.
- The affidavit must be a notarized original, have no alterations, and mailed back to

TRSL w	Altered forms	not accepted **	Submit completed origi	nal onl	y ** No copie	s, faxes,	or scans accepted **			
RETI	REMENT OPTION	I ELECTION (Canno	ot be changed). COMPLETE	THIS F	ORM IN THE PR	ESENCE	OF A NOTARY PUBLIC.			
			hoices listed below. Select <u>C</u> cocable. A description of eac							
	e white space	Retirement Option	Estimated Member Benefit			Estimated				
initia	w, write your Ils beside the on you select.		Monthly benefit (your lifetime benefit)	Monthly benefit (your lifetime benefit upon the death of your named beneficiary)		Beneficiary Benefit (upon death of member)				
من	Ma	aximum		No beneficiary			No beneficiary			
here.	Ор	otion 1					Remaining unpaid member contributions (if any)			
L C C C C C C C C C C C C C C C C C C C	Op	otion 2								
selection her	Ор	otion 2A (pop-up)				(pop-up)				
ele	Op	otion 3								
e s		otion 3A (pop-up)				(pop-up)				
Make	Ор	otion 4								
2	Op	otion 4A (pop-up)	2 1	2						
	IMPORTANT: The estimates for Option 2, 2A, 3, 3A, 4, or 4A are based on calculations relating to the person whose name appears in the beneficiary box above. If you choose Options 2 through 4A, you irrevocably designate the person named above as your beneficiary.									
Marit	Marital Status: Are you ma		ied? (Write "Yes" or "No" in the space to the left.)							
MEM	BER Signature:									
Nete	ry Public:	Sworn and subscribed before me, this		day of		, 20				
(A list	of notaries can be	Notary ID/Bar Roll #:		Notary Name (print):						
found	at www.sos.la.gov.)	Notary Signature:		83						

How TRSL pays your benefits

- Monthly benefits are paid on the first of the month.
 - » Your first benefit payment will be a paper check; subsequent payments will be direct deposited.
 - » Your retirement can only be canceled if a benefit payment has not been negotiated (includes direct deposit).
- For Service and ILSB, there is a 30-day waiting period.
 - » This period begins on your retirement date. However, we must have your estimated affidavit as well as your direct deposit form to determine your benefit.
- You will receive estimated benefits as first payments.
 - » This partial benefit will continue monthly until TRSL finalizes your benefit. (For DROP participants: The estimated benefit is your DROP deposit amount plus your after-DROP estimated benefit, if applicable.)

What is a retroactive payment?

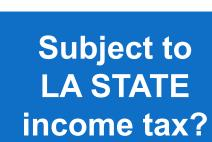
A few months after retirement, you will receive a letter regarding a one-time retroactive payment once your final benefit is calculated:

- » "Retro" payments include the difference between your estimated checks and your final monthly benefit.
- » Your final benefit calculation will include any remaining sick leave that converts to service credit.

Tax liabilities

CONFIDENCE





NO*

Subject to FEDERAL ? income tax?

YES

YES

Regular monthly
retirement benefit

DROP withdrawals paid directly by TRSL NO*


*LA state tax exemption is not automatic. You must claim the exemption when you file your LA taxes:

SCHEDULE E - 2021 ADJUSTMENTS TO INCOME

Louisiana State Teachers' Retirement Benefits			
Taxpayer date retired:	Spouse date retired:	03E	



Community property



- Most payments or benefits received from TRSL are considered community property.
- The court system ultimately determines which funds or payments are considered community property.
- TRSL will not pay benefits to an exspouse without court documentation.

Regular retirement benefits

Refunds

DROP or ILSB withdrawals

Death benefits

TRSL and Social Security

- Louisiana does not pay into Social Security for the majority of its public employees.
- However, you may still be eligible for Social Security through other employment or through your spouse's employment.
- The type of Social Security benefit you are eligible for determines which offset provision applies to you.
- Your TRSL benefit is not reduced.

Social Security benefits



 Spouse's or widow(er)'s benefit:
 Paid to spouses or surviving spouses of Social Security pensioners if those spouses did not work long enough under Social Security to have earned their own benefit, or the spouse's earned benefit is less than the pensioner's benefit.

Earned benefit:

Paid to people who worked at jobs where they paid Social Security taxes long enough to earn a Social Security benefit.

Social Security offsets

Government Pension Offset (GPO)


- Reduces spousal SS benefit by two-thirds of your TRSL benefit
- Requires that a person's benefit as a spouse or widow(er) be offset dollar for dollar by the amount of his/her own retirement benefit.
- Could completely eliminate SS spousal benefit

Windfall Elimination Provision (WEP)

- Reduces your own SS benefit if you receive a TRSL benefit
- Uses a modified formula to reduce SS benefit, based on average monthly earnings adjusted for inflation
- Does not completely eliminate SS benefit

Questions to ask Social Security

- "At what age can I receive my full SS benefit, and how much will it be?"
- "What is the earliest age I can receive SS benefits, and will this amount be reduced?"
- "Are there earnings limits if I collect SS while I am still working and paying into TRSL?"
- "Do I qualify for an exception to GPO or WEP?"
- "If GPO or WEP does apply to me, how much will my SS benefit be?"




Summary: TRSL & Social Security

- YES, it's possible to draw both TRSL and Social Security in retirement.
- If you receive a retirement benefit from TRSL and you are also eligible for Social Security benefits, your Social Security benefit may be reduced according to federal regulations. TRSL benefits are not reduced.
- For detailed information about your Social Security benefit, please contact the Social Security Administration.
 - Website: www.ssa.gov
 - Toll-free: 1-800-772-1213 (Mon Fri, 7 a.m. 7 p.m.)
 - Contact your nearest SS office

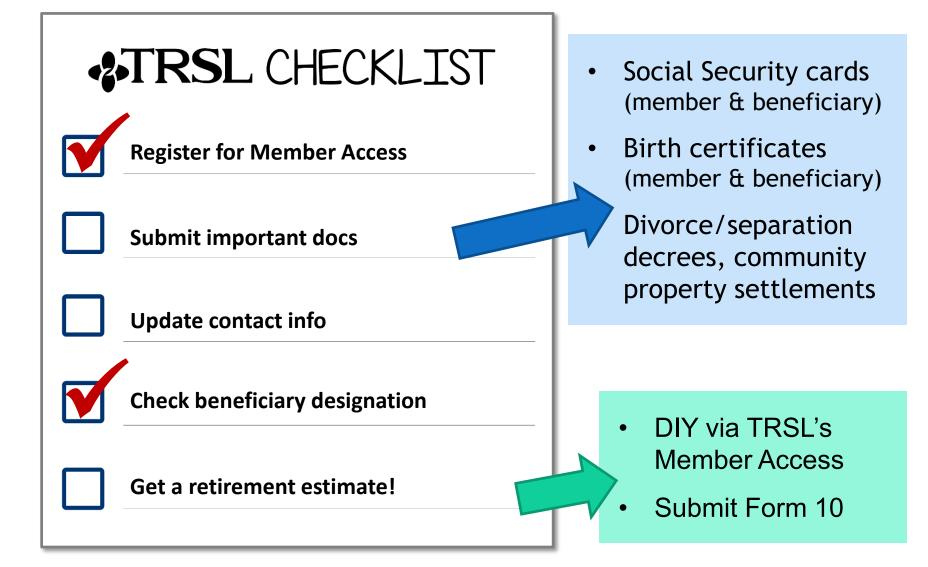
Summary

- TRSL is a defined benefit plan, which guarantees a benefit based on a formula, not your contributions.
- If you have any purchases or transfers of service credit, this could increase your retirement benefit. You would want to consider this earlier in your career than later.
- If you are interested in participating in DROP, find out the EXACT DATE you <u>first</u> become eligible for DROP so you do not miss your "DROP window."
- TRSL recommends you coordinate your retirement or DROP beginning date with your employer. You can submit your retirement application as early as six months before your desired date of retirement or DROP beginning date.

What did you learn today?



Things to do now





- Update name & mailing/email address
- Estimate future benefit with online calculators
- View annual statements
- Apply for retirement/DROP

- View DROP account
- View beneficiary(ies)
- Print income verification letter
- Request Social Security verification letter

Create a benefit estimate

Online calculators loaded with your account information



- 1. Log on to Member Access.
- 2. Under "My Retirement" drop-down menu, select "Estimate Your Retirement Benefit."
- 3. Enter your desired retirement date and click "Create Estimate!"

Register for MEMBER ACCESS @ www.TRSL.org

For technical assistance with Member Access, contact support@trsl.org.



SHED SOME LIGHT ON Your Future with Online Member Access

MEMBER ACCESS

00000

My TRSL

Members

Retirees

Employers

Find it online at www.TRSL.org



Questions?

If you have specific questions about your TRSL retirement, email us for a direct reply:



Questions about...

DROP window Eligibility

Benefit estimate

FAC Ar

And more!

We are here for you!

TRSL

Local phone: (225) 925-6446

Toll free (outside Baton Rouge): 1-877-ASK-TRSL (1-877-275-8775)

Website: www.TRSL.org

Email: web.master@trsl.org



Like us on Facebook!

